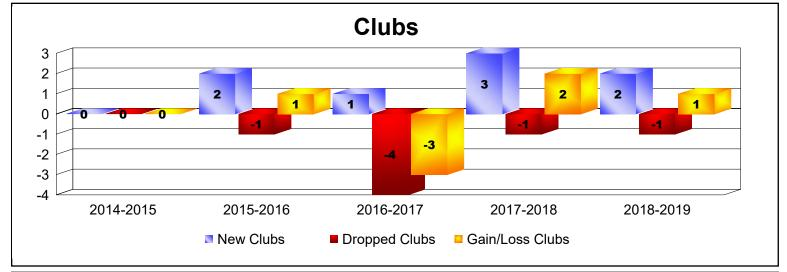
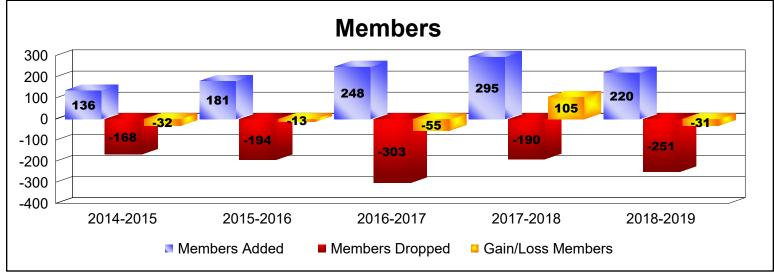
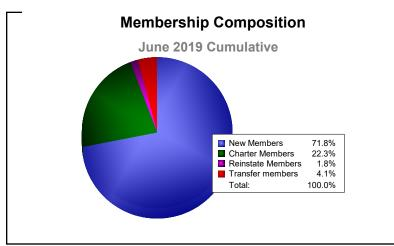
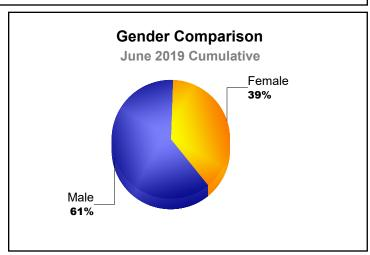
District LC 11 As of June 2019 Cumulative

Year	New Clubs	Dropped Clubs	Gain/ Loss Clubs	New Members	Charter Members	Reinstate Members	Transfer Members	Total Member Added	Total Members Dropped	Gain/ Loss Members
2014-2015	0	0	0	111	0	20	5	136	-168	-32
2015-2016	2	-1	1	114	61	5	1	181	-194	-13
2016-2017	1	-4	-3	202	32	4	10	248	-303	-55
2017-2018	3	-1	2	172	100	15	8	295	-190	105
2018-2019	2	-1	1	158	49	4	9	220	-251	-31
Average	2	-1	0	151	48	10	7	216	-221	-5









MBR0065 Page 1 of 1 10/23/2019 1:29:17PM